## OBH-W Recommended Installation Instructions



## The following instructions are recommended for the installation of the OBH-W Centralizer

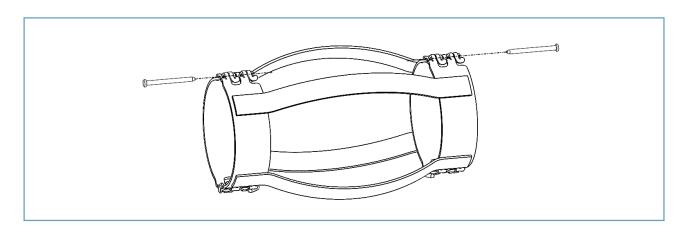
Safety First! Wear appropriate PPE including eye protection and gloves.

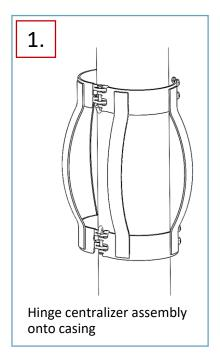
## **Included**

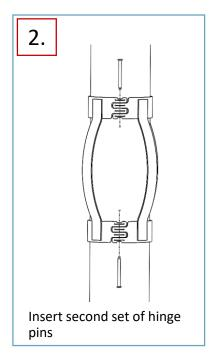
x1 OBH-W preassembled unit x2 2-3/4" Hinge pins

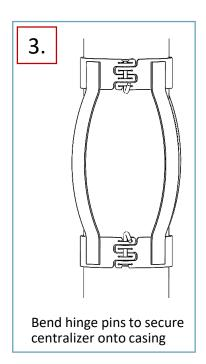
## **Tools required**

Locking pliers or similar to bend hinge pin









IMPORTANT! Centek do not recommend installation over stop collars or casing collars and doing so could affect the stated performance of the product